
A&L Electric Sales

Tomorrows lighting for a Greener Planet

2x4 Flange



A flanged troffer for use with prismatic lenses or celled louvers in concealed Z-bar ceilings. The body is the same shape for 2x2 and 2x4.

SPECIFICATIONS

Housing: 3- ¾" deep. Die-formed standard or 20-gauge steel with rounded side flanges for safe handling. Embossed for maximum rigidity. Four corner tie points for safety wire supports.

Ends: Snap into housing and can be additionally secured with a $\#8" \times 3/8"$ screw or 1/8" pop rivet with $\frac{1}{2}"$ to $\frac{3}{16}"$ grip (not included).

End Trim: Extends over the ends and snaps into side flanges on housing.

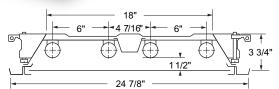
Joiner: Connect and aligns ends of housing in continuous runs. Joiner overlaps ends and is mounted by bending tabs.

Socket Plate: Snap-in type. Available in 2, 3, 4 and U-lamp. Four-light and U-lamp use the same plate. Sockets are titled forward to provide positive spring action contact with lamps. Same socket plates fit 2 x 2 and 2 x 4.

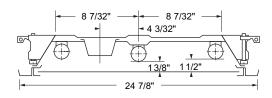
Ballast Cover: Snaps in without tools for easy installation.

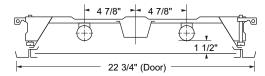
Access Plate: Snaps in for simple ballast lead hook-up without removing door or ballast cover.

Catalog No.	Lamps	Voltage	Bulb	Туре
LIF24-240	2 T12	120V	F34	Plain
LIF24-240-277	2 T12	277V	F34	Plain
LIF24-240LW	2 T12	120V	F34	Lamp-Whip
LIF24-240LW-277	2 T12	277V	F34	Lamp-Whip
LIF24-340	3 T12	120V	F34	Plain
LIF24-340LW	3 T12	120V	F34	Lamp-Whip
LIF24-440	4 T12	120V	F34	Plain
LIF24-440-277	4 T12	277V	F34	Plain
LIF24-440LW	4 T12	120V	F34	Lamp-Whip
LIF24-440LW-277	4 T12	277V	F34	Lamp-Whip
LIF24-440LW-DL	4 T12 (Daylite)	120V	F40	Lamp-Whip
LIF24-440LW-277	4 T12 (Daylite)	277V	F40	Lamp-Whip
LIF24-440LW-EMG	4 T12 (Emergency)	120V	F34	Lamp-Whip
LIF24-440LW-277-EMG	4 T12 (Emergency)	277V	F34	Lamp-Whip
LIF24-440LW-DL-EMG	4 T12 (Daylite) (Emergency)	277V	F40	Lamp-Whip



4-lamp model for use with T8 lamps only





Door Frame: Available in flush steel. Hinges on end from either side of housing and is secured by a rotary cam latch (sold separately). See separate listing for door specifications.

Leveling Lug Assembly: Leveling lugs

(4 included) attach to each corner of body to fasten housing to concealed Z-bar ceilings.

Finish: White polyester polymer with a minimum of 82% reflectivity.

Diffusers (not included): Prismatic lenses and all types of louvers will easily fit door frame. See separate listing on door specifications.

NOTES

Dimensions subject to change without notice.