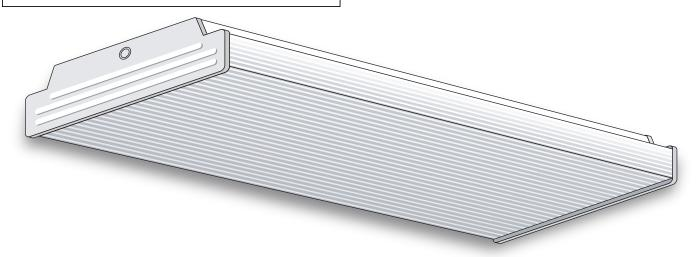
A&L Electric Sales

Tomorrows lighting for a Greener Planet

Wraparound



GENERAL DESCRIPTION

A low-profile 2- or 4-lamp wraparound for use with one-piece prismatic lenses.

SPECIFICATIONS

Housing: Die-formed heavy-gauge steel with side flanges for extra uniformity and rigidity. **Ballast Cover:** Snaps into housing to cover

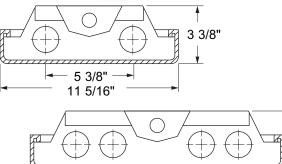
ballast and wires.

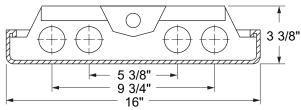
Socket Plates: Slide on, for easy wiring. **Ends:** Embossed for rigidity. Can be ordered with cut down ends for reverse-form puffs. **Finish:** White polyester polymer with a

minimum of 82% reflectivity.

Diffuser (not included): Fixture is designed for one-piece prismatic lenses. Diffusers snap on for easy servicing and hinge from either side. 6' and 8' units require two individual diffusers joined with a plastic strap.

Mounting: Units may be surface or stem mounted, individually or in continuous rows.





NOTES

Dimensions subject to change without notice.

	· · · · · ·	l			
Catalog No.	Lamps	Voltage	Length	Width	Type
F-WA220	2 T12	120V	24"	11"	Bi-Pin
F-WA240	2 T12	120V	48"	11"	Bi-Pin
F-WA240-277	2 T12	277V	48"	11"	Bi-Pin
F-WA240-EMG	2 T12 (Emergency)	120V-277V	48"	11"	Bi-Pin
F-WA296	2 T12	120V	96"	15-1/2"	Slimline
F-WA296-277	2 T12	120V	96"	15-1/2"	Slimline
F-WA2240	4 T12 (Tandem)	120V	96"	15-1/2"	Bi-Pin
F-WA2240-277	4 T12 (Tandem)	277V	96"	15-1/2"	Bi-Pin
F-WA420	4 T12	120V	24"	15-1/2"	Bi-Pin
F-WA440	4 T12	120V	48"	15-1/2"	Bi-Pin
F-WA440-277	4 T12	277V	48"	15-1/2"	Bi-Pin
F-WA440-EMG	4 T12 (Emergency)	120V-277V	48"	15-1/2"	Bi-Pin
F-WA496	4 T12	120V	96"	15-1/2"	Slimline
F-WA496-277	4 T12	277V	96"	15-1/2"	Slimline